FERRARI CHALLENGE / TROFEO PIRELLI

RICHARD MILLE

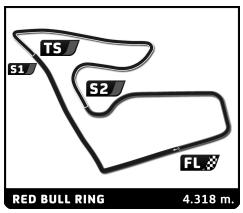

COPPA SHELL
SPIELBERG
Test
Sector Analysis

__ Invalidated Lap Personal Best Session Best **B** Crossing the pit lane

100 Stephen EARLE — USA
Kessel Racing — Ferrari 296 Challenge

Lap	Time	Sector 1	Sector 2	Sector 3	T.Spd	Elapsed
1	2:26.774 B	49.049	52.999	44.726	162.3	2:26.774
2	3:42.728	2:19.844	49.352	33.532	193.4	6:09.502
3	1:42.685	24.369	45.866	32.450	214.3	7:52.187
4	1:42.369	24.419	45.565	32.385	236.1	9:34.556
5	1:55.998 B	23.968	48.243	43.787	237.2	11:30.554
6	6:01.736	4:31.729	54.481	35.526	166.9	17:32.290
7	1:45.269	24.996	46.879	33.394	203.3	19:17.559
8	1:45.103	24.897	47.259	32.947	199.9	21:02.662
9	1:50.092	25.152	51.308	33.632	173.6	22:52.754
10	1:44.566	24.581	46.744	33.241	215.6	24:37.320
11	1:43.964	25.443	45.855	32.666	216.9	26:21.284
12	1:42.286	24.385	45.660	32.241	212.2	28:03.570
13	1:42.027	24.119	45.754	32.154	224.2	29:45.597
14	1:41.248	24.379	44.896	31.973	229.5	31:26.845
15	1:40.383	24.396	44.380	31.607	221.4	33:07.228
16	1:39.993	24.069	44.372	31.552	230.5	34:47.221
17	1:39.138	23.863	44.052	31.223	234.0	36:26.359
18	2:01.717 B	26.492	49.769	45.456	180.4	38:28.076
19	15:33.309	...	49.407	31.787	169.0	54:01.385
20	1:35.835	23.099	42.972	29.764	235.1	55:37.220
21	1:35.847	24.221	42.363	29.263	228.1	57:13.067
22	1:33.909	22.626	42.136	29.147	244.2	58:46.976
23	1:44.458 B	22.719	41.893	39.846	228.5	1:00:31.434
24	6:17.685	5:01.061	44.510	32.114	177.1	1:06:49.119
25	1:36.047	23.382	42.267	30.398	238.7	1:08:25.166
26	1:35.213	23.236	41.929	30.048	244.2	1:10:00.379
27	1:34.785	22.976	41.893	29.916	244.2	1:11:35.164
28	1:34.458	23.210	41.396	29.852	248.2	1:13:09.622
29	1:33.872	22.973	41.301	29.598	247.0	1:14:43.494
30	1:33.702	22.689	41.537	29.476	247.0	1:16:17.196
31	1:34.180	22.930	41.543	29.707	248.7	1:17:51.376
32	1:34.195	22.832	41.794	29.569	248.2	1:19:25.571
33	1:34.223	22.997	41.467	29.759	248.2	1:20:59.794

101 Paolo SCUDIERI — ITA
Sa.Mo.Car — Ferrari 296 Challenge

Lap	Time	Sector 1	Sector 2	Sector 3	T.Spd	Elapsed
1	3:33.172	2:00.562	55.227	37.383	146.7	3:33.172
2	1:50.563	26.044	49.251	35.268	205.7	5:23.735
3	1:48.720	25.560	48.177	34.983	200.7	7:12.455
4	1:45.912	25.890	46.935	33.087	200.7	8:58.367
5	1:43.639	24.745	45.906	32.988	225.2	10:42.006
6	1:42.873	24.386	45.701	32.786	230.5	12:24.879
7	1:55.577 B	24.565	45.405	45.607	226.1	14:20.456
8	4:13.616	2:53.985	47.084	32.547	208.1	18:34.072
9	1:41.597	24.447	44.880	32.270	224.7	20:15.669
10	1:46.128	24.536	48.145	33.447	201.4	22:01.797
11	1:41.939	23.828	45.704	32.407	227.1	23:43.736
12	1:42.051	24.092	45.732	32.227	213.9	25:25.787
13	1:41.286	24.127	44.965	32.194	215.6	27:07.073
14	1:40.479	23.581	44.860	32.038	248.7	28:47.552
15	1:54.847 B	23.927	44.995	45.925	223.8	30:42.399
16	39:55.478	...	1:07.683	39.690	127.0	1:10:37.877
17	1:43.755	26.570	45.584	31.601	207.7	1:12:21.632
18	1:36.459	23.460	42.659	30.340	242.0	1:13:58.091
19	1:35.401	23.284	41.979	30.138	244.8	1:15:33.492
20	1:35.774	23.003	41.906	30.865	243.6	1:17:09.266
21	2:01.523 B	26.441	47.232	47.850	184.1	1:19:10.789

103 BORIS GIDEON — DEU
Riller & Schnauk — Ferrari 296 Challenge

Lap	Time	Sector 1	Sector 2	Sector 3	T.Spd	Elapsed
1	4:35.970	3:15.885	47.056	33.029	171.1	4:35.970
2	1:40.367	24.261	44.509	31.597	215.2	6:16.337
3	1:39.069	23.938	43.799	31.332	228.1	7:55.406
4	1:49.416	23.858	49.294	36.264	201.4	9:44.822
5	1:49.513 B	23.944	43.725	41.844	242.0	11:34.335
6	7:09.019	5:50.607	45.881	32.531	191.7	18:43.354
7	1:43.207	24.065	46.106	33.036	195.5	20:26.561
8	1:43.146	25.303	45.464	32.379	219.6	22:09.707
9	1:40.785	23.634	44.573	32.578	244.2	23:50.492
10	1:41.401	23.652	45.021	32.728	231.5	25:31.893
11	1:51.968 B	24.088	45.237	42.643	231.0	27:23.861
12	3:10.496	1:52.987	45.745	31.764	175.9	30:34.357
13	1:38.948	23.565	44.344	31.039	228.1	32:13.305
14	1:39.765	23.448	44.608	31.709	218.7	33:53.070
15	1:39.864	23.183	45.041	31.640	211.8	35:32.934
16	1:38.784	23.990	43.686	31.108	240.4	37:11.718
17	3:34.623 B	23.187	2:08.317	1:03.119	243.1	40:46.341

106 Ernst KIRCHMAYR — AUT
Kessel Racing — Ferrari 296 Challenge

Lap	Time	Sector 1	Sector 2	Sector 3	T.Spd	Elapsed
1	3:13.292	1:44.831	53.006	35.455	168.4	3:13.292
2	1:42.021	24.074	44.337	33.610	229.5	4:55.313
3	1:38.712	23.841	43.655	31.216	243.1	6:34.025
4	1:50.415 B	25.120	44.787	40.508	240.4	8:24.440
5	6:11.228	4:50.616	48.221	32.391	194.5	14:35.668
6	1:40.810	24.022	44.605	32.183	234.0	16:16.478
7	1:39.207	23.726	44.067	31.414	241.4	17:55.685
8	1:38.220	23.647	43.542	31.031	238.2	19:33.905
9	1:38.710	23.753	43.556	31.401	244.8	21:12.615
10	1:41.491	23.617	45.512	32.362	243.1	22:54.106
11	1:41.551	23.896	45.392	32.263	217.8	24:35.657
12	1:38.255	23.432	43.325	31.498	248.2	26:13.912
13	1:37.745	23.375	43.330	31.040	248.7	27:51.657
14	1:56.753 B	24.166	50.971	41.616	194.8	29:48.410
15	24:08.007	...	48.689	31.107	173.1	53:56.417
16	1:34.785	23.036	42.291	29.458	243.6	55:31.202
17	1:34.290	22.632	42.202	29.456	238.2	57:05.492
18	1:32.275	22.539	40.776	28.960	251.1	58:37.767
19	1:44.559 B	22.533	40.691	41.335	251.1	1:00:22.326
20	5:08.534	3:55.811	42.503	30.220	219.6	1:05:30.860
21	1:32.001	22.415	40.431	29.155	253.5	1:07:02.861
22	1:34.778	22.544	42.922	29.312	211.0	1:08:37.639
23	1:34.041	22.269	41.601	30.171	252.3	1:10:11.680
24	1:32.396	22.261	40.825	29.310	252.3	1:11:44.076
25	1:42.229 B	22.199	41.190	38.840	246.4	1:13:26.305
26	3:41.907	2:30.860	41.545	29.502	221.4	1:17:08.212
27	1:31.725	22.288	40.752	28.685	253.5	1:18:39.937
28	1:31.672	22.338	40.505	28.829	252.3	1:20:11.609

108 Jean RYU — KOR
Kessel Racing — Ferrari 296 Challenge

FERRARI CHALLENGE / TROFEO PIRELLI

RICHARD MILLE

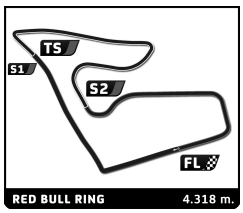

COPPA SHELL
SPIELBERG
Test
Sector Analysis

__ Invalidated Lap Personal Best Session Best **B** Crossing the pit lane

Lap	Time	Sector 1	Sector 2	Sector 3	T.Spd	Elapsed
1	2:05.589	40.568	51.431	33.590	171.4	2:05.589
2	1:42.736	24.946	45.671	32.119	217.4	3:48.325
3	1:41.334	24.070	45.327	31.937	222.8	5:29.659
4	1:42.968	24.093	45.880	32.995	202.2	7:12.627
5	1:41.083	23.957	45.244	31.882	223.3	8:53.710
6	1:41.538	24.270	45.423	31.845	212.2	10:35.248
7	1:41.931	24.296	45.463	32.172	210.1	12:17.179
8	1:42.094	24.160	45.875	32.059	203.7	13:59.273
9	1:40.410	23.963	44.764	31.683	214.8	15:39.683
10	1:41.557	24.201	45.506	31.850	201.4	17:21.240
11	1:39.550	23.859	44.349	31.342	214.8	19:00.790
12	1:48.475 B	23.780	45.037	39.658	228.5	20:49.265
13	5:09.819	3:53.843	44.850	31.126	193.8	25:59.084
14	1:39.206	23.610	43.931	31.665	224.7	27:38.290
15	1:39.881	24.311	44.916	30.654	210.1	29:18.171
16	1:38.082	23.365	43.821	30.896	237.2	30:56.253
17	1:38.883	23.658	44.159	31.066	197.0	32:35.136
18	1:37.774	23.150	43.530	31.094	236.1	34:12.910
19	1:38.819	23.461	43.743	31.615	211.8	35:51.729
20	1:39.861	23.479	44.391	31.991	219.6	37:31.590
21	2:09.543 B	24.891	1:02.413	42.239	122.2	39:41.133
22	21:17.876	...	51.465	33.290	171.7	1:00:59.009
23	1:43.386 B	23.594	42.817	36.975	235.1	1:02:42.395
24	3:44.419	2:30.759	43.789	29.871	188.6	1:06:26.814
25	1:32.732	22.752	40.839	29.141	244.8	1:07:59.546
26	1:32.982	22.510	41.178	29.294	248.7	1:09:32.528
27	1:33.086	22.698	41.219	29.169	252.3	1:11:05.614
28	1:32.801	22.586	41.148	29.067	250.5	1:12:38.415
29	1:32.404	22.411	40.837	29.156	253.5	1:14:10.819
30	1:32.323	22.557	40.624	29.142	254.7	1:15:43.142
31	1:33.053	23.107	41.209	28.737	246.4	1:17:16.195
32	1:31.555	22.331	40.506	28.718	252.3	1:18:47.750
33	1:40.365 B	22.345	41.573	36.447	252.3	1:20:28.115

113 Henrik KAMSTRUP — DNK
Formula Racing — Ferrari 296 Challenge

Lap	Time	Sector 1	Sector 2	Sector 3	T.Spd	Elapsed
1	21:21.824	...	52.842	34.873	163.5	21:21.824
2	1:48.052	25.195	49.724	33.133	194.1	23:09.876
3	1:43.342	24.504	46.200	32.638	205.3	24:53.218
4	1:42.123	24.188	45.459	32.476	227.1	26:35.341
5	1:42.547	24.127	46.167	32.253	196.2	28:17.888
6	1:40.767	24.009	44.971	31.787	233.0	29:58.655
7	1:39.737	23.696	44.399	31.642	239.3	31:38.392
8	1:40.311	23.780	44.760	31.771	236.1	33:18.703
9	1:57.426 B	24.153	45.019	48.254	233.5	35:16.129
10	4:14.893 B	2:22.451	1:01.222	51.220	201.4	39:31.022
11	17:51.145	...	47.217	30.886	196.6	57:22.167
12	1:38.088	23.839	43.460	30.789	206.9	59:00.255
13	1:40.456	23.454	43.689	33.313	237.2	1:00:40.711
14	1:59.487 B	24.765	49.161	45.561	189.3	1:02:40.198
15	4:17.842	2:49.643	53.145	35.054	155.5	1:06:58.040
16	1:49.596	26.450	50.436	32.710	191.0	1:08:47.636
17	1:38.231	23.842	43.681	30.708	224.7	1:10:25.867
18	1:38.679	24.972	43.235	30.472	181.6	1:12:04.546
19	1:34.085	22.774	41.409	29.902	246.4	1:13:38.631
20	1:33.796	22.587	41.417	29.792	248.7	1:15:12.427
21	1:33.133	22.580	41.045	29.508	251.1	1:16:45.560
22	1:33.094	22.644	41.194	29.256	249.9	1:18:18.654
23	1:32.485	22.459	40.949	29.077	251.7	1:19:51.139
24	1:32.213	22.517	40.605	29.091	252.9	1:21:23.352

114 Masaru YONEDA — JPN
Formula Racing — Ferrari 296 Challenge

Lap	Time	Sector 1	Sector 2	Sector 3	T.Spd	Elapsed
1	5:05.352	3:42.494	49.311	33.547	171.4	5:05.352
2	1:43.841	24.467	46.779	32.595	221.4	6:49.193
3	1:42.635	24.403	45.794	32.438	230.5	8:31.828
4	1:41.367	24.243	44.784	32.340	242.5	10:13.195
5	1:43.145	24.278	45.740	33.127	235.1	11:56.340
6	1:41.030	24.008	44.969	32.053	242.5	13:37.370
7	1:40.952	24.192	44.636	32.124	228.5	15:18.322
8	1:53.295 B	24.315	45.682	43.298	238.7	17:11.617
9	3:54.953			34.745		21:06.570
10	1:41.950	23.953	45.909	32.088	218.3	22:48.520
11	1:39.646	23.866	44.141	31.639	245.3	24:28.166
12	1:39.531	23.726	44.099	31.706	247.6	26:07.697
13	1:39.807	23.772	44.639	31.396	241.4	27:47.504
14	1:39.864	23.664	44.931	31.269	244.8	29:27.368
15	1:39.464	23.697	44.284	31.483	247.6	31:06.832
16	1:38.685	23.320	44.025	31.340	248.2	32:45.517
17	1:39.214	23.623	44.442	31.149	237.7	34:24.731
18	1:51.440 B	23.606	44.044	43.790	229.5	36:16.171
19	17:48.333	...	45.473	31.184	167.9	54:04.504
20	1:37.064	23.292	42.623	31.149	247.0	55:41.568
21	1:39.781	23.516	44.608	31.657	222.4	57:21.349
22	1:41.641	24.035	43.695	33.911	207.7	59:02.990
23	1:38.736	23.441	43.270	32.025	233.0	1:00:41.726
24	1:41.469	24.044	45.231	32.194	187.3	1:02:23.195
25	1:39.619	23.396	44.188	32.035	234.0	1:04:02.814
26	1:37.423	23.167	43.019	31.237	240.9	1:05:40.237
27	1:53.978 B	23.460	46.557	43.961	236.6	1:07:34.215
28	6:58.322	5:42.155	45.038	31.129	177.1	1:14:32.537
29	1:33.645	22.880	41.226	29.539	246.4	1:16:06.182
30	1:32.166	22.629	40.516	29.021	250.5	1:17:38.348
31	1:31.798	22.473	40.620	28.705	250.5	1:19:10.146
32	1:31.566	22.460	40.291	28.815	252.3	1:20:41.712

115 Shintaro AKATSU — JPN
Ineco - Reparto Corse RAM — Ferrari 296 Challenge

Lap	Time	Sector 1	Sector 2	Sector 3	T.Spd	Elapsed
1	2:51.086	1:09.855	1:02.608	38.623	132.0	2:51.086
2	1:53.129	28.326	49.694	35.109	170.3	4:44.215
3	1:48.595	25.233	48.087	35.275	202.2	6:32.810
4	1:49.300	27.107	48.071	34.122	188.3	8:22.110
5	1:47.639	25.556	47.904	34.179	208.5	10:09.749
6	1:46.477	25.122	47.310	34.045	209.7	11:56.226
7	1:45.523	25.086	46.990	33.447	213.9	13:41.749
8	1:45.327	24.819	46.851	33.657	208.9	15:27.076
9	1:59.411 B	25.462	47.770	46.179	177.4	17:26.487
10	5:00.060	3:36.212	49.978	33.870	175.9	22:26.547
11	1:43.955	24.345	46.856	32.754	232.5	24:10.502
12	1:43.466	24.659	46.175	32.632	228.1	25:53.968
13	1:43.880	24.367	46.680	32.833	230.0	27:37.848
14	1:42.339	24.264	46.078	31.997	242.0	29:20.187
15	1:41.675	24.023	45.773	31.879	229.5	31:01.862
16	1:41.007	23.767	45.304	31.936	225.6	32:42.869
17	1:59.826 B	23.953	47.636	48.237	212.6	34:42.695

FERRARI CHALLENGE / TROFEO PIRELLI

RICHARD MILLE

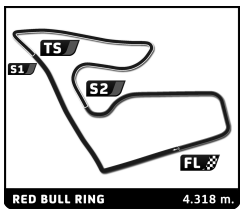

COPPA SHELL
SPIELBERG
Test
Sector Analysis

__ Invalidated Lap Personal Best Session Best **B** Crossing the pit lane

Lap	Time	Sector 1	Sector 2	Sector 3	T.Spd	Elapsed
18	19:09.945	...	45.657	31.057	183.1	53:52.640
19	1:37.153	24.185	43.022	29.946	206.1	55:29.793
20	1:48.773 B	23.224	42.659	42.890	235.1	57:18.566
21	5:13.983	3:48.565	52.006	33.412	169.5	1:02:32.549
22	1:40.230	24.191	45.167	30.872	192.4	1:04:12.779
23	1:36.401	23.203	42.747	30.451	216.1	1:05:49.180
24	1:35.313	22.970	42.504	29.839	233.0	1:07:24.493
25	1:33.846	22.920	41.765	29.161	234.0	1:08:58.339
26	1:35.329	22.969	41.265	31.095	241.4	1:10:33.668
27	1:47.497 B	22.768	41.559	43.170	235.6	1:12:21.165

117 **Tommy LINDROTH** SWE

Gohm Motorsport - Baron Racing Tear Ferrari 296 Challenge

Lap	Time	Sector 1	Sector 2	Sector 3	T.Spd	Elapsed
1	3:37.930	2:07.737	54.269	35.924	151.7	3:37.930
2	1:48.006	26.833	47.603	33.570	179.8	5:25.936
3	1:45.514	25.556	46.896	33.062	197.0	7:11.450
4	1:41.734	24.283	44.983	32.468	216.5	8:53.184
5	1:44.825	24.131	47.756	32.938	211.8	10:38.009
6	1:53.346 B	24.164	45.353	43.829	214.3	12:31.355
7	7:37.976	6:11.410	50.916	35.650	146.1	20:09.331
8	1:47.870	27.149	46.323	34.398	197.0	21:57.201
9	1:44.314	24.776	45.617	33.921	205.7	23:41.515
10	1:45.650	25.435	45.783	34.432	192.0	25:27.165
11	1:43.858	24.383	46.394	33.081	190.0	27:11.023
12	1:42.784	23.968	44.957	33.859	211.8	28:53.807
13	1:43.994	24.705	46.312	32.977	199.5	30:37.801
14	1:56.631 B	24.391	45.505	46.735	214.8	32:34.432
15	3:38.689	2:21.141	44.949	32.599	182.2	36:13.121
16	1:43.274	25.802	44.411	33.061	198.1	37:56.395
17	2:40.296 B	26.334	1:06.316	1:07.646	160.8	40:36.691
18	18:44.556	...	57.153	38.308	136.1	59:21.247
19	1:48.970	26.033	49.915	33.022	172.0	1:01:10.217
20	1:41.459	25.458	44.563	31.438	206.1	1:02:51.676
21	1:37.767	23.537	43.199	31.031	225.2	1:04:29.443
22	1:36.924	23.226	43.129	30.569	225.6	1:06:06.367
23	1:37.323	23.502	42.988	30.833	227.1	1:07:43.690
24	1:51.267 B	23.581	42.297	45.389	232.5	1:09:34.957
25	4:00.090	2:45.849	43.709	30.532	183.8	1:13:35.047
26	1:37.295	23.901	42.662	30.732	226.1	1:15:12.342
27	1:36.551	24.212	41.799	30.540	236.6	1:16:48.893
28	1:35.235	23.001	42.208	30.026	242.5	1:18:24.128
29	1:35.154	23.069	42.070	30.015	244.8	1:19:59.282
30	1:35.374	23.263	41.918	30.193	245.3	1:21:34.656

130 **Lisa CLARK** USA

Pellin Racing Ferrari 296 Challenge

Lap	Time	Sector 1	Sector 2	Sector 3	T.Spd	Elapsed
1	2:53.375	1:07.272	1:04.017	42.086	135.4	2:53.375
2	2:02.760	31.760	54.522	36.478	162.3	4:56.135
3	1:45.435	25.463	46.254	33.718	219.2	6:41.570
4	1:45.255	24.738	47.304	33.213	195.2	8:26.825
5	1:44.048	24.337	46.138	33.573	229.0	10:10.873
6	1:48.554	24.548	47.428	36.578	212.2	11:59.427
7	1:46.200	24.624	46.545	35.031	209.7	13:45.627
8	1:58.697 B	25.062	48.068	45.567	201.8	15:44.324
9	6:18.815	4:55.592	48.189	35.034	186.3	22:03.139
10	1:43.890	24.643	45.685	33.562	218.7	23:47.029
11	1:42.860	24.083	45.860	32.917	213.9	25:29.889
12	1:42.928	24.134	45.314	33.480	217.8	27:12.817
13	1:43.920	24.409	47.098	32.413	217.4	28:56.737
14	1:41.420	23.835	45.229	32.356	217.8	30:38.157
15	1:46.022	24.645	46.883	34.494	210.5	32:24.179
16	1:41.755	24.257	45.088	32.410	215.6	34:05.934
17	1:40.954	24.206	44.592	32.156	231.5	35:46.888
18	1:52.274 B	24.403	44.831	43.040	224.7	37:39.162
19	28:12.463	...	54.197	35.131	167.4	1:05:51.625
20	1:40.400	24.438	45.029	30.933	220.1	1:07:32.025
21	1:36.021	23.227	42.119	30.675	240.9	1:09:08.046
22	1:37.041	23.912	42.185	30.944	238.2	1:10:45.087
23	1:36.997	23.384	42.281	31.332	241.4	1:12:22.084
24	1:36.793	23.509	42.617	30.667	236.6	1:13:58.877
25	1:36.672	23.589	42.553	30.530	226.1	1:15:35.549
26	1:35.464	22.997	42.211	30.256	240.4	1:17:11.013
27	1:35.672	23.240	42.130	30.302	242.0	1:18:46.685
28	1:34.767	22.859	41.812	30.096	238.2	1:20:21.452

132 **Tibor VALINT** HUN

Rossocorsa Ferrari 296 Challenge

Lap	Time	Sector 1	Sector 2	Sector 3	T.Spd	Elapsed
1	2:46.899	1:14.489	56.434	35.976	162.1	2:46.899
2	1:45.913	25.304	47.433	33.176	223.3	4:32.812
3	1:41.086	24.270	44.809	32.007	221.9	6:13.898
4	1:40.096	24.175	44.130	31.791	235.1	7:53.994
5	1:40.982	24.174	45.168	31.640	199.9	9:34.976
6	1:39.259	23.991	43.963	31.305	223.8	11:14.235
7	1:38.227	23.686	43.318	31.223	242.5	12:52.462
8	1:39.363	23.855	44.135	31.373	217.4	14:31.825
9	1:40.397	24.175	43.706	32.516	221.0	16:12.222
10	1:47.914 B	23.953	43.738	40.223	244.2	18:00.136
11	4:58.486	3:40.567	46.186	31.733	199.9	22:58.622
12	1:38.916	23.390	43.633	31.893	244.2	24:37.538
13	1:37.882	23.638	43.212	31.032	245.9	26:15.420
14	1:37.748	23.307	43.333	31.108	235.6	27:53.168
15	1:38.504	23.399	43.669	31.436	198.1	29:31.672
16	1:38.003	23.303	43.586	31.114	249.3	31:09.675
17	1:38.601	23.181	43.411	32.009	249.3	32:48.276
18	1:38.877	23.132	43.626	32.119	245.3	34:27.153
19	1:52.213 B	23.165	43.767	45.281	234.6	36:19.366
20	27:24.112 B	...	1:00.388	47.692	140.2	1:03:43.478
21	9:41.311	8:21.591	48.241	31.479	188.0	1:13:24.789
22	1:37.610	23.136	44.974	29.500	242.0	1:15:02.399
23	1:33.361	22.745	41.327	29.289	247.0	1:16:35.760
24	1:33.114	22.516	40.836	29.762	245.9	1:18:08.874
25	1:32.341	22.582	40.542	29.217	248.2	1:19:41.215
26	1:33.030	22.517	41.208	29.305	248.7	1:21:14.245

133 **Charles CHAN** HKG

Formula Racing Ferrari 296 Challenge

Lap	Time	Sector 1	Sector 2	Sector 3	T.Spd	Elapsed
1	8:36.289	7:05.398	55.456	35.435	161.3	8:36.289
2	1:44.723	25.474	46.529	32.720	200.7	10:21.012
3	1:45.982	26.544	45.100	34.338	216.1	12:06.994
4	1:40.164	23.937	44.171	32.056	238.7	13:47.158
5	1:40.809	23.926	45.024	31.859	222.4	15:27.967
6	1:40.803	24.850	44.348	31.605	175.9	17:08.770
7	1:39.139	23.722	43.845	31.572	221.4	18:47.909
8	1:39.180	23.745	43.744	31.691	225.6	20:27.089

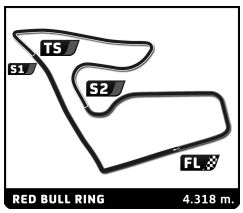

COPPA SHELL
SPIELBERG
Test
Sector Analysis

__ Invalidated Lap Personal Best Session Best **B** Crossing the pit lane

Lap	Time	Sector 1	Sector 2	Sector 3	T.Spd	Elapsed
9	1:50.159 B	24.094	44.215	41.850	239.8	22:17.248
10	5:06.758	3:45.284	48.020	33.454	169.2	27:24.006
11	1:37.992	23.421	43.466	31.105	237.2	29:01.998
12	1:37.744	23.313	43.303	31.128	247.0	30:39.742
13	2:02.979 B	25.353	51.189	46.437	168.4	32:42.721
14	4:27.101	3:07.499	48.039	31.563	169.0	37:09.822

142 Khaled BOODAI — KWT
Rossocorsa — Ferrari 296 Challenge

Lap	Time	Sector 1	Sector 2	Sector 3	T.Spd	Elapsed
1	23:32.300	...	52.800	35.673	177.4	23:32.300
2	1:46.030	25.596	46.896	33.538	209.7	25:18.330
3	1:41.851	24.294	45.039	32.518	228.1	27:00.181
4	1:41.697	24.337	44.810	32.550	238.2	28:41.878
5	1:42.482	24.585	45.087	32.810	230.0	30:24.360
6	1:44.542	25.326	45.931	33.285	211.4	32:08.902
7	1:44.805	24.779	45.099	34.927	225.6	33:53.707
8	1:43.869	24.030	46.222	33.617	225.6	35:37.576
9	1:55.840 B	24.786	46.713	44.341	204.1	37:33.416
10	16:47.311	...	49.168	33.049	189.6	54:20.727
11	1:40.798	23.989	45.066	31.743	216.9	56:01.525
12	1:40.390	24.044	44.326	32.020	232.0	57:41.915
13	1:41.924	24.046	45.202	32.676	225.2	59:23.839
14	1:45.292	24.325	46.718	34.249	207.7	1:01:09.131
15	1:48.589	25.920	47.828	34.841	209.3	1:02:57.720
16	2:03.283 B	27.317	50.415	45.551	178.9	1:05:01.003
17	5:24.200	4:01.292	47.841	35.067	201.0	1:10:25.203
18	1:46.428	25.326	46.963	34.139	187.6	1:12:11.631
19	1:43.356	24.299	45.643	33.414	231.0	1:13:54.987
20	2:02.291 B	27.830	50.318	44.143	164.0	1:15:57.278

155 Friedrich MÜLLER — AUT
Gohm Motorsport - Engstler — Ferrari 296 Challenge

Lap	Time	Sector 1	Sector 2	Sector 3	T.Spd	Elapsed
1	2:19.118	50.402	52.910	35.806	148.5	2:19.118
2	1:44.939	25.426	46.681	32.832	206.5	4:04.057
3	1:44.834	25.998	45.999	32.837	172.2	5:48.891
4	1:43.283	24.948	45.684	32.651	212.2	7:32.174
5	1:42.531	24.399	45.263	32.869	229.0	9:14.705
6	2:33.545	24.552	1:31.328	37.665	225.6	11:48.250
7	1:42.879	24.577	45.663	32.639	224.2	13:31.129
8	1:43.268	24.406	45.849	33.013	224.7	15:14.397
9	1:42.221	24.426	45.349	32.446	217.4	16:56.618
10	1:53.303 B	24.508	45.500	43.295	212.6	18:49.921
11	6:32.030	5:14.648	45.290	32.092	199.9	25:21.951
12	1:40.857	24.090	44.780	31.987	224.2	27:02.808
13	1:40.407	24.251	44.233	31.923	224.7	28:43.215
14	1:41.286	24.078	45.436	31.772	211.8	30:24.501
15	1:40.434	24.532	44.626	31.276	211.4	32:04.935
16	1:38.571	23.574	43.762	31.235	240.4	33:43.506
17	1:38.753	23.533	44.074	31.146	235.6	35:22.259
18	1:38.524	23.566	43.753	31.205	240.4	37:00.783
19	1:59.639 B	23.672	44.501	51.466	234.6	39:00.422
20	19:09.810	...	46.498	32.016	185.4	58:10.232
21	1:50.128 B	23.931	44.305	41.892	226.6	1:00:00.360
22	3:45.958	2:24.997	48.656	32.305	185.4	1:03:46.318
23	1:47.756	23.895	48.726	35.135	204.1	1:05:34.074
24	1:37.607	23.819	43.455	30.333	233.5	1:07:11.681
25	1:35.159	23.149	41.840	30.170	238.7	1:08:46.840
26	1:35.507	23.081	41.898	30.528	246.4	1:10:22.347
27	1:34.401	23.237	41.567	29.597	245.9	1:11:56.748
28	1:33.662	23.008	41.154	29.500	244.8	1:13:30.410
29	1:33.737	22.910	41.196	29.631	246.4	1:15:04.147
30	1:33.686	22.860	41.409	29.417	244.8	1:16:37.833
31	1:33.627	22.702	41.566	29.359	245.3	1:18:11.460
32	1:33.612	22.835	41.428	29.349	247.0	1:19:45.072
33	1:33.593	22.714	41.337	29.542	247.6	1:21:18.665

170 Ken SETO — JPN
Formula Racing — Ferrari 296 Challenge

Lap	Time	Sector 1	Sector 2	Sector 3	T.Spd	Elapsed
1	17:24.939	...	56.644	38.634	138.9	17:24.939
2	1:59.593	29.947	53.943	35.703	166.3	19:24.532
3	1:50.079	26.797	48.232	35.050	195.2	21:14.611
4	1:46.986	25.462	47.432	34.092	207.7	23:01.597
5	1:45.936	24.842	46.817	34.277	199.2	24:47.533
6	1:46.171	24.673	47.310	34.188	201.0	26:33.704
7	1:46.777	25.143	46.477	35.157	218.7	28:20.481
8	1:44.280	24.910	46.239	33.131	204.1	30:04.761
9	1:42.879	24.524	45.146	33.209	209.7	31:47.640
10	1:42.589	24.284	45.453	32.852	208.9	33:30.229
11	1:41.987	24.098	45.021	32.868	216.5	35:12.216
12	1:42.225	24.095	44.925	33.205	222.8	36:54.441
13	1:53.780 B	23.953	44.854	44.973	213.5	38:48.221
14	15:20.561	...	45.762	31.538	168.2	54:08.782
15	1:48.031 B	23.321	44.208	40.502	217.8	55:56.813
16	2:33.181	1:17.537	44.050	31.594	204.5	58:29.994
17	1:38.284	24.023	43.036	31.225	219.6	1:00:08.278
18	1:38.385	23.405	43.274	31.706	235.6	1:01:46.663
19	1:38.819	23.343	43.360	32.116	240.4	1:03:25.482
20	1:39.961	23.615	44.065	32.281	227.1	1:05:05.443
21	1:44.144	24.718	45.263	34.163	183.5	1:06:49.587
22	1:41.932	24.146	44.378	33.408	220.1	1:08:31.519
23	1:53.594 B	24.087	46.574	42.933	214.3	1:10:25.113

172 Giuseppe RAMELLI — ITA
Pellin Racing — Ferrari 296 Challenge

Lap	Time	Sector 1	Sector 2	Sector 3	T.Spd	Elapsed
1	2:03.925	39.030	51.632	33.263	167.1	2:03.925
2	1:41.943	24.404	45.761	31.778	223.8	3:45.868
3	1:40.323	23.698	44.573	32.052	234.6	5:26.191
4	1:56.960 B	24.078	47.798	45.084	193.4	7:23.151
5	5:22.869	4:00.550	48.497	33.822	181.0	12:46.020
6	1:44.456	24.513	47.162	32.781	219.6	14:30.476
7	1:48.329	24.639	49.291	34.399	204.1	16:18.805
8	1:42.730	24.581	45.822	32.327	207.3	18:01.535
9	1:41.637	24.537	44.995	32.105	213.9	19:43.172
10	1:41.147	24.210	44.915	32.022	214.3	21:24.319
11	1:52.574 B	24.123	46.268	42.183	196.6	23:16.893
12	3:54.640	2:32.869	48.639	33.132	166.6	27:11.533
13	1:40.743	24.059	45.007	31.677	212.2	28:52.276
14	1:40.119	23.478	45.219	31.422	221.9	30:32.395
15	1:39.986	23.834	44.664	31.488	204.9	32:12.381
16	1:39.655	23.510	44.329	31.816	209.3	33:52.036
17	1:41.512	23.523	46.725	31.264	208.9	35:33.548
18	1:40.054	23.724	44.807	31.523	209.7	37:13.602
19	2:12.497 B	23.578	1:01.153	47.766	213.1	39:26.099
20	19:31.323	...	53.229	33.980	150.0	58:57.422

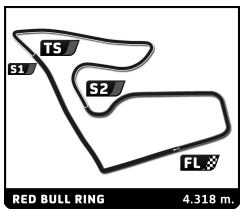

COPPA SHELL
SPIELBERG
Test
Sector Analysis

__ Invalidated Lap Personal Best Session Best **B** Crossing the pit lane

Lap	Time	Sector 1	Sector 2	Sector 3	T.Spd	Elapsed
21	1:38.972	23.894	44.293	30.785	217.4	1:00:36.394
22	1:37.847	23.220	43.710	30.917	218.3	1:02:14.241
23	1:35.491	23.407	42.183	29.901	223.8	1:03:49.732
24	1:35.092	22.913	42.499	29.680	227.6	1:05:24.824
25	1:35.434	23.039	41.778	30.617	225.6	1:07:00.258
26	1:34.186	23.063	41.497	29.626	227.6	1:08:34.444
27	1:35.504	22.749	42.056	30.699	236.1	1:10:09.948
28	1:34.672	22.652	41.571	30.449	239.3	1:11:44.620
29	1:33.745	22.555	41.698	29.492	235.1	1:13:18.365
30	1:34.012	22.680	41.657	29.675	231.0	1:14:52.377
31	1:33.785	22.766	41.477	29.542	241.4	1:16:26.162
32	1:32.941	22.645	41.181	29.115	237.7	1:17:59.103
33	1:32.344	22.503	40.889	28.952	244.2	1:19:31.447
34	1:47.810 B	22.315	41.130	44.365	245.9	1:21:19.257

175 Sven SCHÖMER — DEU
Penske Sportwagen Hamburg — Ferrari 296 Challenge

Lap	Time	Sector 1	Sector 2	Sector 3	T.Spd	Elapsed
1	1:55.707	32.423	50.538	32.746	181.6	1:55.707
2	1:43.210	25.061	46.168	31.981	185.7	3:38.917
3	1:42.984	25.234	45.510	32.240	211.0	5:21.901
4	1:40.616	24.002	44.370	32.244	221.9	7:02.517
5	1:39.264	23.948	43.761	31.555	228.5	8:41.781
6	1:39.756	23.657	44.325	31.774	231.0	10:21.537
7	1:43.142	24.849	45.165	33.128	223.3	12:04.679
8	1:41.044	23.994	44.177	32.873	221.0	13:45.723
9	1:54.977 B	24.111	45.319	45.547	214.3	15:40.700
10	4:59.903	3:25.730	46.237	47.936	197.7	20:40.603
11	1:44.885	23.722	47.343	33.820	211.4	22:25.488
12	1:38.788	23.877	43.553	31.358	243.6	24:04.276
13	1:38.591	23.643	43.615	31.333	212.6	25:42.867
14	1:46.537	23.552	48.040	34.945	228.5	27:29.404
15	1:38.055	23.914	43.226	30.915	232.5	29:07.459
16	1:37.841	23.281	43.359	31.201	243.6	30:45.300
17	2:11.880 B	33.078	51.469	47.333	144.3	32:57.180
18	4:53.896	3:28.227	52.205	33.464	159.2	37:51.076
19	2:39.473 B	24.328	1:10.883	1:04.262	136.8	40:30.549
20	13:10.396	...	43.485	29.791	185.4	53:40.945
21	1:35.700	22.565	42.157	30.978	249.9	55:16.645
22	1:55.957 B	24.161	50.292	41.504	190.0	57:12.602
23	4:03.937	2:40.208	51.038	32.691	162.1	1:01:16.539
24	1:38.431	24.552	42.998	30.881	235.1	1:02:54.970
25	1:44.789	22.933	41.959	39.897	239.8	1:04:39.759
26	1:41.681	23.855	44.544	33.282	243.6	1:06:21.440
27	1:32.772	22.795	40.844	29.133	249.3	1:07:54.212
28	1:37.032	22.602	41.862	32.568	249.9	1:09:31.244
29	1:32.071	22.554	40.539	28.978	250.5	1:11:03.315
30	1:32.458	22.473	40.860	29.125	248.7	1:12:35.773
31	1:32.830	22.296	40.653	29.881	247.0	1:14:08.603
32	1:46.568 B	22.279	40.636	43.653	252.3	1:15:55.171

177 Fons SCHELTEMA — NLD
Kessel Racing — Ferrari 296 Challenge

Lap	Time	Sector 1	Sector 2	Sector 3	T.Spd	Elapsed
1	7:51.104	6:16.812	57.102	37.190	128.6	7:51.104
2	1:57.380	26.631	55.910	34.839	184.4	9:48.484
3	1:42.874	24.568	45.515	32.791	205.3	11:31.358
4	1:41.586	24.446	45.070	32.070	211.8	13:12.944
5	1:40.051	23.949	44.563	31.539	225.6	14:52.995
6	1:39.644	23.491	44.556	31.597	229.0	16:32.639
7	1:39.303	23.663	44.281	31.359	229.0	18:11.942
8	1:51.818 B	23.631	44.711	43.476	229.0	20:03.760
9	5:43.792	4:21.445	49.385	32.962	170.3	25:47.552
10	1:49.136	23.620	48.712	36.804	236.6	27:36.688
11	1:39.145	23.773	44.244	31.128	220.5	29:15.833
12	1:38.611	23.447	43.916	31.248	227.1	30:54.444
13	1:38.131	23.633	43.311	31.187	221.0	32:32.575
14	1:37.910	23.279	43.497	31.134	235.1	34:10.485
15	1:59.805 B	27.381	47.401	45.023	164.0	36:10.290
16	26:16.299	...	1:00.062	40.907	122.5	1:02:26.589
17	1:49.836	27.079	49.435	33.322	183.1	1:04:16.425
18	1:37.758	24.043	43.297	30.418	222.8	1:05:54.183
19	1:34.604	23.148	41.907	29.549	229.0	1:07:28.787
20	1:33.298	22.981	40.983	29.334	232.5	1:09:02.085
21	1:33.345	22.757	41.162	29.426	235.6	1:10:35.430
22	1:34.233	22.644	41.366	30.223	225.2	1:12:09.663
23	1:32.549	22.851	40.848	28.850	237.7	1:13:42.212
24	1:32.116	22.619	40.666	28.831	244.2	1:15:14.328
25	1:43.486	26.204	48.011	29.271	133.0	1:16:57.814
26	1:31.579	22.420	40.342	28.817	252.3	1:18:29.393
27	1:53.533 B	22.386	41.802	49.345	252.3	1:20:22.926

180 Alois MEIR — AUT
Gohm Motorsport - Engstler — Ferrari 296 Challenge

Lap	Time	Sector 1	Sector 2	Sector 3	T.Spd	Elapsed
1	10:38.168 B	8:59.607	52.935	45.626	185.0	10:38.168
2	2:51.081	1:31.285	46.547	33.249	202.6	13:29.249
3	1:42.954	24.078	46.069	32.807	231.5	15:12.203
4	1:42.261	24.185	45.500	32.576	220.5	16:54.464
5	1:41.645	24.052	45.741	31.852	221.4	18:36.109
6	1:41.114	23.539	45.367	32.208	232.5	20:17.223
7	1:55.635	24.050	52.511	39.074	197.0	22:12.858
8	1:44.275	23.844	47.070	33.361	219.2	23:57.133
9	1:39.815	23.625	44.422	31.768	235.1	25:36.948
10	1:53.795 B	23.685	46.082	44.028	225.2	27:30.743
11	5:49.442	4:26.100	47.905	35.437	235.1	33:20.185
12	1:46.125	23.542	45.741	36.842	230.5	35:06.310
13	1:37.422	23.175	44.010	30.237	234.0	36:43.732
14	1:38.601	23.214	43.380	32.007	237.2	38:22.333
15	2:57.179 B	39.517	1:17.368	1:00.294	117.9	41:19.512
16	19:46.028	...	51.911	34.229	170.3	1:01:05.540
17	1:42.560	26.100	45.534	30.926	219.6	1:02:48.100
18	1:34.832	22.910	42.085	29.837	234.0	1:04:22.932
19	1:37.048	23.564	43.311	30.173	242.5	1:05:59.980
20	1:34.458	23.239	41.814	29.405	244.8	1:07:34.438
21	1:33.753	22.857	41.050	29.846	249.9	1:09:08.191
22	1:44.509 B	23.147	41.960	39.402	245.9	1:10:52.700
23	3:16.563	1:58.149	42.147	36.267	229.5	1:14:09.263
24	1:33.345	22.893	41.155	29.297	251.1	1:15:42.608
25	1:35.013	23.234	42.245	29.534	250.5	1:17:17.621
26	1:35.936	23.498	42.386	30.052	247.0	1:18:53.557
27	1:32.434	22.707	40.751	28.976	251.7	1:20:25.991

181 Carl RUNEFELT — SWE
Autoropa Racing — Ferrari 296 Challenge

Lap	Time	Sector 1	Sector 2	Sector 3	T.Spd	Elapsed
1	2:49.055	1:27.152	47.082	34.821	196.6	2:49.055
2	1:41.127	24.175	45.416	31.536	203.3	4:30.182

FERRARI CHALLENGE / TROFEO PIRELLI

RICHARD MILLE

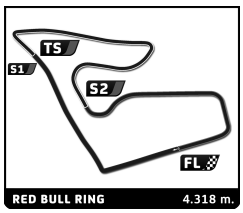

COPPA SHELL
SPIELBERG
Test
Sector Analysis

__ Invalidated Lap Personal Best Session Best **B** Crossing the pit lane

Lap	Time	Sector 1	Sector 2	Sector 3	T.Spd	Elapsed
3	2:02.825	23.700	1:05.282	33.843	240.4	6:33.007
4	1:38.911	23.733	43.893	31.285	238.2	8:11.918
5	1:38.836	23.621	43.861	31.354	243.6	9:50.754
6	1:50.069 B	24.735	45.779	39.555	199.9	11:40.823
7	8:43.297	7:20.615	48.105	34.577	128.4	20:24.120
8	1:43.754	23.961	45.294	34.499	245.3	22:07.874
9	1:41.473	23.857	44.610	33.006	246.4	23:49.347
10	1:41.970	23.829	45.132	33.009	238.2	25:31.317
11	1:41.976	23.776	44.704	33.496	242.5	27:13.293
12	1:41.901	24.311	44.995	32.595	228.5	28:55.194
13	1:41.628	23.705	44.640	33.283	227.1	30:36.822
14	1:40.995	23.622	44.600	32.773	248.7	32:17.817
15	1:40.671	23.583	44.382	32.706	248.7	33:58.488
16	1:44.057	23.376	45.505	35.176	245.9	35:42.545
17	2:09.006 B	34.874	50.148	43.984	155.2	37:51.551
18	25:20.567	...	51.481	33.607	174.2	1:03:12.118
19	1:39.800	23.837	44.026	31.937	228.5	1:04:51.918
20	1:38.809	23.818	43.498	31.493	229.0	1:06:30.727
21	1:37.073	23.089	43.430	30.554	248.2	1:08:07.800
22	1:35.947	23.264	42.116	30.567	225.2	1:09:43.747
23	1:34.715	22.946	41.576	30.193	246.4	1:11:18.462
24	1:34.238	22.994	41.214	30.030	249.3	1:12:52.700
25	1:33.696	22.709	41.213	29.774	244.2	1:14:26.396
26	1:34.188	22.786	40.873	30.529	250.5	1:16:00.584
27	1:34.352	22.669	41.886	29.797	249.9	1:17:34.936
28	1:32.781	22.555	40.592	29.634	252.3	1:19:07.717
29	1:32.832	22.629	40.749	29.454	251.7	1:20:40.549

189 Leon RIJNBEEK — NLD
Scuderia Feser-Graf — Ferrari 296 Challenge

Lap	Time	Sector 1	Sector 2	Sector 3	T.Spd	Elapsed
1	7:03.765	5:33.010	53.996	36.759	155.2	7:03.765
2	1:46.454	25.673	47.053	33.728	216.5	8:50.219
3	1:43.243	24.550	46.098	32.595	229.5	10:33.462
4	1:43.130	24.139	45.908	33.083	231.0	12:16.592
5	1:44.297	23.976	46.505	33.816	226.1	14:00.889
6	1:43.384	24.158	46.214	33.012	225.2	15:44.273
7	1:55.363 B	24.044	47.162	44.157	226.6	17:39.636
8	4:19.498	2:58.390	48.535	32.573	181.0	21:59.134
9	1:42.586	24.197	45.760	32.629	225.2	23:41.720
10	1:41.266	24.088	45.165	32.013	213.5	25:22.986
11	1:41.042	23.952	45.176	31.914	231.0	27:04.028
12	1:40.305	23.971	44.426	31.908	236.6	28:44.333
13	1:47.537	23.747	47.501	36.289	230.5	30:31.870
14	1:39.082	23.657	44.362	31.063	233.5	32:10.952
15	1:39.494	23.436	44.829	31.229	227.1	33:50.446
16	1:37.554	23.173	43.882	30.499	233.0	35:28.000
17	1:48.617 B	23.664	44.007	40.946	217.8	37:16.617
18	17:11.886	...	49.236	31.986	178.0	54:28.503
19	1:47.029 B	23.244	44.738	39.047	249.9	56:15.532
20	4:10.295	2:40.498	53.622	36.175	143.6	1:00:25.827
21	1:44.715	25.658	47.753	31.304	210.5	1:02:10.542
22	1:36.723	23.220	43.335	30.168	236.6	1:03:47.265
23	1:35.797	23.123	42.674	30.000	214.8	1:05:23.062
24	1:35.487	23.013	42.258	30.216	243.1	1:06:58.549
25	1:35.179	23.256	42.279	29.644	236.6	1:08:33.728
26	1:34.384	22.797	42.338	29.249	224.2	1:10:08.112
27	1:33.733	22.728	41.528	29.477	236.6	1:11:41.845
28	1:34.131	22.751	41.558	29.822	246.4	1:13:15.976
29	1:49.699 B	22.925	44.115	42.659	239.8	1:15:05.675

198 Eric CHEUNG — CAN
Formula Racing — Ferrari 296 Challenge

Lap	Time	Sector 1	Sector 2	Sector 3	T.Spd	Elapsed
1	4:42.030	3:17.808	49.621	34.601	165.8	4:42.030
2	1:44.192	24.805	46.157	33.230	224.7	6:26.222
3	1:41.942	24.513	45.015	32.414	229.0	8:08.164
4	1:41.533	24.484	44.365	32.684	232.0	9:49.697
5	1:45.405	24.396	44.920	36.089	221.0	11:35.102
6	1:41.054	25.048	44.166	31.840	234.0	13:16.156
7	1:40.861	24.240	44.337	32.284	232.5	14:57.017
8	1:40.459	24.005	44.398	32.056	235.6	16:37.476
9	1:55.484 B	25.174	45.238	45.072	219.2	18:32.960
10	7:16.595	5:59.684	44.782	32.129	203.0	25:49.555
11	1:40.882	24.137	44.604	32.141	225.6	27:30.437
12	1:39.481	23.947	44.165	31.369	235.1	29:09.918
13	1:39.292	23.831	43.925	31.536	227.6	30:49.210
14	1:39.095	23.989	43.570	31.536	236.1	32:28.305
15	1:38.880	23.680	43.887	31.313	231.5	34:07.185
16	1:51.334 B	24.012	44.341	42.981	199.2	35:58.519
17	24:34.206	...	50.830	34.642	178.9	1:00:32.725
18	1:39.387	23.978	44.130	31.279	229.0	1:02:12.112
19	1:36.031	23.341	42.313	30.377	242.5	1:03:48.143
20	1:35.975	23.417	42.487	30.071	213.1	1:05:24.118
21	1:43.147	22.996	41.639	38.512	241.4	1:07:07.265
22	1:34.284	23.031	41.704	29.549	243.1	1:08:41.549
23	1:38.434	22.763	44.152	31.519	239.3	1:10:19.983
24	1:33.282	22.655	40.898	29.729	244.2	1:11:53.265
25	1:33.170	22.718	40.766	29.686	245.9	1:13:26.435
26	1:34.036	22.723	41.684	29.629	242.0	1:15:00.471
27	1:33.161	22.653	40.916	29.592	241.4	1:16:33.632
28	1:33.158	22.815	41.055	29.288	244.2	1:18:06.790
29	1:33.318	22.752	41.046	29.520	247.0	1:19:40.108
30	1:32.874	22.767	40.805	29.302	247.6	1:21:12.982

199 Aleksei KOMAROV — GRC
Scuderia Praha Racing — Ferrari 296 Challenge

Lap	Time	Sector 1	Sector 2	Sector 3	T.Spd	Elapsed
1	5:54.054	4:29.941	50.862	33.251	104.3	5:54.054
2	1:40.919	24.290	44.422	32.207	218.7	7:34.973
3	1:40.102	23.980	44.157	31.965	233.0	9:15.075
4	1:41.073	24.466	44.236	32.371	219.2	10:56.148
5	1:40.791	23.904	44.867	32.020	234.6	12:36.939
6	1:39.775	23.859	43.948	31.968	232.5	14:16.714
7	1:39.501	23.708	43.814	31.979	235.6	15:56.215
8	1:40.753	23.844	44.216	32.693	230.0	17:36.968
9	1:41.312	23.727	45.183	32.402	235.6	19:18.280
10	1:41.061	24.434	44.579	32.048	199.5	20:59.341
11	2:09.043 B	27.270	55.869	45.904	176.2	23:08.384
12	6:27.645	5:10.130	45.699	31.816	191.0	29:36.029
13	1:40.496	23.548	45.058	31.890	247.6	31:16.525
14	1:38.345	23.473	43.532	31.340	246.4	32:54.870
15	1:39.110	23.672	43.843	31.595	237.2	34:33.980
16	1:39.639	23.365	44.193	32.081	219.2	36:13.619
17	1:53.961 B	23.975	44.131	45.855	237.7	38:07.580
18	25:57.201	...	50.141	31.692	163.5	1:04:04.781
19	1:36.776	23.705	42.832	30.239	239.3	1:05:41.557
20	1:35.438	22.851	42.391	30.196	243.1	1:07:16.995

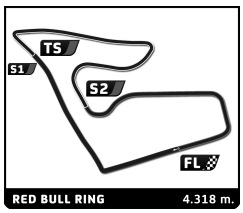

COPPA SHELL
SPIELBERG
Test

Sector Analysis

__ Invalidated Lap Personal Best Session Best **B** Crossing the pit lane

Lap	Time	Sector 1	Sector 2	Sector 3	T.Spd	Elapsed	Lap	Time	Sector 1	Sector 2	Sector 3	T.Spd	Elapsed
21	1:33.936	22.847	41.323	29.766	251.7	1:08:50.931							
22	1:35.417	23.597	41.896	29.924	247.0	1:10:26.348							
23	1:35.494	24.459	41.160	29.875	197.3	1:12:01.842							
24	1:33.626	22.679	41.439	29.508	254.7	1:13:35.468							
25	1:33.269	22.602	41.187	29.480	249.3	1:15:08.737							
26	1:32.526	22.535	40.651	29.340	249.9	1:16:41.263							
27	1:32.298	22.345	40.707	29.246	257.1	1:18:13.561							
28	1:32.786	22.680	40.688	29.418	246.4	1:19:46.347							
29	1:32.994	22.508	41.359	29.127	251.1	1:21:19.341							