Ferrari Challenge
Trofeo PIRELLI

HUBLOT

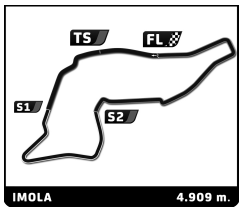

COPPA SHELL
IMOLA
Qualifying 2

Analysis

Personal Best | Session Best | B Crossing the finish line in pit lane

100 Tina KOK — DNK
Formula Racing — 488 Challenge

Lap	Time	Sector 1	Sector 2	Sector 3	T. Spd	Elapsed
1	2:22.572	37.434	46.238	58.900	139.8	2:22.572
2	1:56.906	24.622	39.709	52.575	269.3	4:19.478
3	1:54.238	23.432	37.823	52.983	274.2	6:13.716
4	1:53.128	23.388	38.293	51.447	273.5	8:06.844
5	4:20.007 B	23.846	37.580	3:18.581	274.2	12:26.851
6	2:24.837	48.438	40.774	55.625	62.9	14:51.688
7	1:56.078	23.453	37.742	54.883	274.9	16:47.766
8	1:50.479	23.308	36.911	50.260	275.6	18:38.245
9	1:50.140	23.946	36.339	49.855	276.3	20:28.385
10	1:48.841	23.167	36.404	49.270	275.6	22:17.226
11	1:48.544	22.624	36.494	49.426	275.6	24:05.770
12	2:00.677	24.052	43.408	53.217	252.6	26:06.447
13	1:50.243	23.376	36.815	50.052	271.4	27:56.690

101 Fabienne WOHLWEND — LIE
Octane 126 — 488 Challenge

Lap	Time	Sector 1	Sector 2	Sector 3	T. Spd	Elapsed
1	8:25.938	6:53.570	39.864	52.504	152.5	8:25.938
2	1:46.316	22.648	35.401	48.267	281.5	10:12.254
3	1:46.357	23.207	34.872	48.278	281.5	11:58.611
4	1:50.541	24.332	36.986	49.223	279.3	13:49.152
5	1:44.414	21.878	34.776	47.760	280.0	15:33.566
6	1:44.167	21.621	35.040	47.506	281.5	17:17.733
7	3:26.968 B	24.461	37.418	2:25.089	274.2	20:44.701
8	2:03.543	37.776	36.104	49.663	172.9	22:48.244
9	1:44.033	21.833	34.412	47.788	279.3	24:32.277
10	1:43.804	21.684	34.419	47.701	278.5	26:16.081
11	1:50.812	21.741	36.606	52.465	279.3	28:06.893
12	1:43.776	21.784	34.258	47.734	279.3	29:50.669

102 Claudio SCHIAVONI — ITA
Kessel Racing — 488 Challenge

Lap	Time	Sector 1	Sector 2	Sector 3	T. Spd	Elapsed
1	2:47.310	1:04.080	45.831	57.399	131.5	2:47.310
2	1:58.946	26.571	41.531	50.844	199.3	4:46.256
3	1:52.230	25.713	37.516	49.001	225.2	6:38.486
4	1:47.827	22.380	35.537	49.910	277.8	8:26.313
5	1:48.990	22.719	35.774	50.497	277.8	10:15.303
6	6:47.018 B	22.600	35.541	5:48.877	277.8	17:02.321
7	2:24.934	47.307	40.833	56.794	151.6	19:27.255
8	1:48.228	22.781	35.902	49.545	275.6	21:15.483
9	1:48.854	22.941	35.047	50.866	274.9	23:04.337
10	1:45.575	22.253	34.997	48.325	274.9	24:49.912
11	1:45.166	22.128	34.822	48.216	277.1	26:35.078
12	2:08.537	35.433	40.426	52.678	276.3	28:43.615
13	1:45.454	22.363	34.817	48.274	277.1	30:29.069

118 James WEILAND — USA
Rossocorsa — 488 Challenge

Lap	Time	Sector 1	Sector 2	Sector 3	T. Spd	Elapsed
1	4:29.508 B	1:13.950	52.569	2:22.989	126.9	4:29.508
2	2:14.778	43.981	39.260	51.537	169.3	6:44.286
3	1:48.118	22.922	35.894	49.302	267.3	8:32.404
4	1:47.665	22.329	35.395	49.941	277.1	10:20.069
5	2:15.378 B	22.387	35.686	1:17.305	277.8	12:35.447
6	2:07.648	38.821	36.043	52.784	177.0	14:43.095
7	1:45.828	22.217	35.047	48.564	276.3	16:28.923
8	3:58.393 B	22.537	35.691	3:00.165	276.3	20:27.316

125 Tadakazu KOJIMA — JPN
Formula Racing — 488 Challenge

Lap	Time	Sector 1	Sector 2	Sector 3	T. Spd	Elapsed
1	6:33.056 B	2:45.444	51.631	2:55.981	115.9	6:33.056
2	2:21.277	46.456	41.548	53.273	132.6	8:54.333
3	1:54.074	24.329	38.561	51.184	251.4	10:48.407
4	1:50.237	23.625	36.119	50.493	272.8	12:38.644
5	1:48.415	23.193	35.881	49.341	273.5	14:27.059
6	6:29.696 B	22.621	36.907	5:30.168	274.9	20:56.755
7	2:15.134	44.495	40.581	50.058	140.7	23:11.889
8	1:46.633	22.801	35.093	48.739	274.9	24:58.522
9	1:46.071	22.461	34.922	48.688	274.9	26:44.593
10	1:45.620	22.560	34.547	48.513	273.5	28:30.213
11	1:45.033	22.398	34.422	48.213	272.8	30:15.246

126 Henrik KAMSTRUP — DNK
Baron Service — 488 Challenge

Lap	Time	Sector 1	Sector 2	Sector 3	T. Spd	Elapsed
1	3:12.204	1:15.625	52.048	1:04.531	95.0	3:12.204
2	2:11.992	33.290	43.086	55.616	154.3	5:24.196
3	1:55.449	24.184	39.119	52.146	258.1	7:19.645
4	1:52.243	23.257	37.418	51.568	275.6	9:11.888
5	1:51.258	23.513	36.787	50.958	274.2	11:03.146
6	4:24.534 B	24.252	36.803	3:23.479	274.2	15:27.680
7	2:19.924	45.078	41.427	53.419	156.8	17:47.604
8	1:52.719	24.226	37.834	50.659	234.7	19:40.323
9	1:54.190	24.666	38.501	51.023	277.1	21:34.513
10	1:51.313	23.095	37.562	50.656	277.1	23:25.826
11	1:50.751	23.170	36.220	51.361	278.5	25:16.577
12	1:49.335	23.017	36.252	50.066	277.8	27:05.912
13	1:49.473	23.150	36.327	49.996	276.3	28:55.385
14	1:50.134	23.427	36.741	49.966	276.3	30:45.519

127 Tommy LINDROTH — SWE
Penske Sportwagen Hamburg — 488 Challenge

Lap	Time	Sector 1	Sector 2	Sector 3	T. Spd	Elapsed
1	3:06.749	1:01.720	56.161	1:08.868	115.4	3:06.749
2	2:25.651	39.726	47.711	58.214	135.7	5:32.400
3	4:51.396 B	27.368	40.349	3:43.679	237.8	10:23.796
4	2:32.438	48.776	43.896	59.766	76.5	12:56.234
5	1:57.433	26.777	38.645	52.011	225.7	14:53.667
6	1:50.739	23.452	36.357	50.930	274.9	16:44.406
7	1:48.306	23.353	35.379	49.574	274.9	18:32.712
8	1:47.520	23.159	35.291	49.070	270.7	20:20.232
9	1:46.687	22.412	35.062	49.213	277.1	22:06.919

128 Christian KINCH — SWE
Gohm Motorsport BB — 488 Challenge

Lap	Time	Sector 1	Sector 2	Sector 3	T. Spd	Elapsed
1	3:26.895 B	1:09.551	52.756	1:24.588	145.0	3:26.895
2	9:16.689	7:26.701	42.061	1:07.927	127.8	12:43.584
3	1:52.955	25.723	37.075	50.157	221.4	14:36.539
4	2:12.022 B	22.843	36.249	1:12.930	273.5	16:48.561
5	3:48.299	2:14.948	39.830	53.521	89.2	20:36.860
6	1:49.198	23.142	36.661	49.395	271.4	22:26.058
7	1:45.943	22.405	34.989	48.549	274.2	24:12.001
8	1:46.295	22.339	34.846	49.110	274.2	25:58.296
9	1:46.318	22.318	34.942	49.058	274.2	27:44.614
10	1:50.482	23.855	36.335	50.292	274.2	29:35.096

Ferrari Challenge
Trofeo PIRELLI

HUBLOT

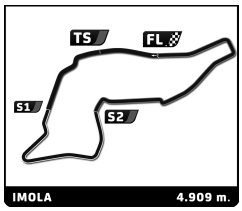

COPPA SHELL
IMOLA
Qualifying 2

Analysis

Personal Best | Session Best | **B** Crossing the finish line in pit lane

133 Murat Ruhi CUHADAROGLU — TUR
Kessel Racing — 488 Challenge

Lap	Time	Sector 1	Sector 2	Sector 3	T. Spd	Elapsed
1	4:07.849	2:25.474	43.804	58.571	128.3	4:07.849
2	1:50.736	24.192	36.671	49.873	256.9	5:58.585
3	1:47.641	22.951	35.568	49.122	270.7	7:46.226
4	1:47.083	22.417	35.797	48.869	276.3	9:33.309
5	2:31.282 B	26.111	45.554	1:19.617	275.6	12:04.591
6	7:24.699	5:48.092	41.862	54.745	143.4	19:29.290
7	1:48.835	22.859	36.203	49.773	277.8	21:18.125
8	1:54.968	23.386	42.490	49.092	278.5	23:13.093
9	1:50.843	23.091	37.172	50.580	280.0	25:03.936
10	1:46.263	22.436	35.383	48.444	276.3	26:50.199
11	1:47.475	22.583	35.823	49.069	277.1	28:37.674
12	1:47.095	23.036	35.262	48.797	277.8	30:24.769

144 Vladimir HLADIK — CZE
Baron Service — 488 Challenge

Lap	Time	Sector 1	Sector 2	Sector 3	T. Spd	Elapsed
1	3:47.559	2:06.229	45.011	56.319	141.3	3:47.559
2	1:52.251	23.555	37.661	51.035	268.6	5:39.810
3	1:51.721	25.093	36.530	50.098	272.8	7:31.531
4	1:46.902	22.512	35.481	48.909	271.4	9:18.433
5	6:07.126 B	22.452	35.762	5:08.912	272.8	15:25.559
6	2:19.913	43.175	40.643	56.095	170.7	17:45.472
7	1:52.324	22.862	36.376	53.086	269.3	19:37.796
8	1:46.022	22.305	35.248	48.469	271.4	21:23.818
9	2:00.987	24.227	40.685	56.075	273.5	23:24.805
10	1:49.295	22.466	35.016	51.813	270.7	25:14.100
11	1:46.231	22.177	35.275	48.779	271.4	27:00.331
12	1:45.998	22.138	35.268	48.592	270.0	28:46.329
13	1:46.318	22.240	35.384	48.694	272.1	30:32.647

145 Laurent DE MEEUS — BEL
Team HR Owen — 488 Challenge

Lap	Time	Sector 1	Sector 2	Sector 3	T. Spd	Elapsed
1	2:52.839	1:04.708	47.612	1:00.519	129.7	2:52.839
2	1:59.930	24.619	38.932	56.379	271.4	4:52.769
3	1:53.583	23.343	37.324	52.916	274.2	6:46.352
4	1:50.567	23.122	36.369	51.076	273.5	8:36.919
5	4:46.986 B	24.942	40.591	3:41.453	230.1	13:23.905
6	2:29.668	48.738	45.930	55.000	147.8	15:53.573
7	2:00.490	24.529	39.704	56.257	257.5	17:54.063
8	1:48.148	22.624	35.477	50.047	274.2	19:42.211
9	1:49.157	23.132	36.454	49.571	277.1	21:31.368
10	1:48.430	22.401	36.183	49.846	274.9	23:19.798
11	1:47.964	22.471	36.023	49.470	276.3	25:07.762
12	1:47.392	22.712	35.616	49.064	277.1	26:55.154
13	1:56.624	24.853	40.557	51.214	276.3	28:51.778
14	1:46.758	22.483	35.223	49.052	276.3	30:38.536

147 Henry HASSID — FRA
Charles Pozzi — 488 Challenge

Lap	Time	Sector 1	Sector 2	Sector 3	T. Spd	Elapsed
1	2:48.330	1:05.007	45.621	57.702	134.7	2:48.330
2	1:52.821	25.723	37.759	49.339	208.8	4:41.151
3	1:46.289	22.587	35.033	48.669	275.6	6:27.440
4	1:49.030	24.243	36.300	48.487	272.8	8:16.470
5	1:45.225	22.420	34.675	48.130	276.3	10:01.695
6	6:53.407 B	25.975	37.425	5:50.007	223.8	16:55.102
7	2:18.791	44.801	39.037	54.953	122.9	19:13.893
8	1:51.726	23.932	37.947	49.847	247.9	21:05.619
9	1:50.291	22.803	38.059	49.429	277.1	22:55.910
10	1:44.984	22.245	34.467	48.272	276.3	24:40.894
11	1:44.147	22.074	34.367	47.706	276.3	26:25.041
12	1:44.036	21.937	34.327	47.772	277.1	28:09.077
13	1:51.363	22.946	39.019	49.398	277.8	30:00.440

160 Johnny LAURSEN — DNK
Formula Racing — 488 Challenge

Lap	Time	Sector 1	Sector 2	Sector 3	T. Spd	Elapsed
1	17:42.744	...	40.264	56.899	153.8	17:42.744
2	1:52.869	23.144	35.640	54.085	270.7	19:35.613
3	1:44.826	22.302	34.517	48.007	277.8	21:20.439
4	2:09.776	27.917	45.691	56.168	257.5	23:30.215
5	1:44.583	21.894	34.469	48.220	279.3	25:14.798
6	2:02.961	26.228	44.054	52.679	277.8	27:17.759
7	1:44.329	22.075	34.555	47.699	278.5	29:02.088

161 Thomas GOSTNER — ITA
Ineco - MP Racing — 488 Challenge

Lap	Time	Sector 1	Sector 2	Sector 3	T. Spd	Elapsed
1	3:09.895	1:11.123	54.299	1:04.473	115.3	3:09.895
2	1:57.409	28.344	38.672	50.393	174.1	5:07.304
3	1:46.974	22.926	35.335	48.713	274.2	6:54.278
4	1:47.282	23.267	35.065	48.950	276.3	8:41.560
5	1:46.836	22.370	35.375	49.091	277.8	10:28.396
6	6:31.136 B	24.503	39.875	5:26.758	241.1	16:59.532
7	2:24.062	46.291	40.596	57.175	152.5	19:23.594
8	1:53.709	22.458	36.836	54.415	274.9	21:17.303
9	1:52.321	23.321	35.464	53.536	275.6	23:09.624
10	1:45.327	22.394	34.636	48.297	276.3	24:54.951
11	1:44.930	22.107	34.479	48.344	275.6	26:39.881
12	1:56.225	22.444	42.806	50.975	277.1	28:36.106
13	1:45.000	22.257	34.698	48.045	276.3	30:21.106

162 Christophe HURNI — CHE
Team Zenith Sion - Lausanne — 488 Challenge

Lap	Time	Sector 1	Sector 2	Sector 3	T. Spd	Elapsed
1	3:22.191	1:34.964	46.072	1:01.155	100.3	3:22.191
2	2:02.866	26.907	41.454	54.505	223.8	5:25.057
3	1:52.369	23.947	37.432	50.990	262.0	7:17.426
4	1:49.127	23.312	35.864	49.951	274.9	9:06.553
5	6:54.836 B	24.332	36.608	5:53.896	236.8	16:01.389
6	2:25.091	50.228	41.024	53.839	90.3	18:26.480
7	1:51.990	24.029	37.202	50.759	256.9	20:18.470
8	1:46.399	22.592	35.065	48.742	277.8	22:04.869
9	1:45.096	22.039	34.731	48.326	280.0	23:49.965
10	1:49.838	22.441	37.706	49.691	280.0	25:39.803
11	1:45.123	22.127	34.825	48.171	279.3	27:24.926
12	1:45.586	22.057	34.883	48.646	281.5	29:10.512
13	1:53.640	24.282	38.481	50.877	281.5	31:04.152

168 David LIM — MYS
Formula Racing — 488 Challenge

Lap	Time	Sector 1	Sector 2	Sector 3	T. Spd	Elapsed
1	6:00.090	4:00.671	51.253	1:08.166	94.2	6:00.090
2	2:02.152	27.168	41.366	53.618	245.0	8:02.242
3	1:53.017	23.493	37.461	52.063	272.8	9:55.259
4	1:50.800	23.384	36.882	50.534	270.0	11:46.059
5	1:50.025	23.079	36.440	50.506	272.8	13:36.084

HUBLOT

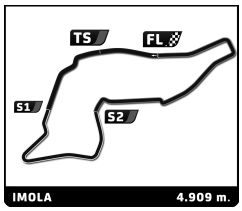

COPPA SHELL
IMOLA
Qualifying 2

Analysis

Personal Best | Session Best | **B** Crossing the finish line in pit lane

Lap	Time	Sector 1	Sector 2	Sector 3	T. Spd	Elapsed
6	1:50.340	22.897	36.030	51.413	272.1	15:26.424
7	1:49.950	22.850	36.143	50.957	270.7	17:16.374
8	1:58.414	24.938	38.668	54.808	262.0	19:14.788
9	4:18.573 B	23.877	41.119	3:13.577	261.3	23:33.361
10	2:09.675	43.008	36.342	50.325	108.3	25:43.036
11	1:50.455	22.897	37.580	49.978	274.2	27:33.491
12	1:51.600	22.951	36.487	52.162	274.2	29:25.091
13	1:49.294	22.903	36.207	50.184	273.5	31:14.385

169 Karl OPPITZHAUSER — AUT
Scuderia Gohm — 488 Challenge

Lap	Time	Sector 1	Sector 2	Sector 3	T. Spd	Elapsed
1	3:08.631	1:10.277	53.996	1:04.358	103.2	3:08.631
2	2:27.261	36.111	48.511	1:02.639	131.8	5:35.892
3	2:08.595	29.812	41.367	57.416	181.9	7:44.487
4	2:08.871	30.407	40.824	57.640	155.6	9:53.358
5	2:14.253	29.973	43.108	1:01.172	167.5	12:07.611
6	2:05.916	29.105	40.697	56.114	182.8	14:13.527
7	2:05.405	27.879	40.657	56.869	191.7	16:18.932
8	2:37.542 B	30.320	43.430	1:23.792	155.2	18:56.474
9	4:12.258	2:31.791	41.736	58.731	90.8	23:08.732
10	2:12.382	29.788	42.040	1:00.554	182.2	25:21.114
11	2:04.019	27.120	40.843	56.056	189.7	27:25.133
12	2:02.688	26.024	40.191	56.473	223.3	29:27.821
13	2:01.772	26.190	40.910	54.672	208.3	31:29.593

177 Fons SCHELTEMA — NLD
Kessel Racing — 488 Challenge

Lap	Time	Sector 1	Sector 2	Sector 3	T. Spd	Elapsed
1	2:46.497	1:03.035	46.182	57.280	120.4	2:46.497
2	1:59.017	26.944	40.568	51.505	216.0	4:45.514
3	1:50.532	24.306	36.513	49.713	241.6	6:36.046
4	1:48.254	22.526	35.583	50.145	277.1	8:24.300
5	1:46.817	22.572	35.236	49.009	270.7	10:11.117
6	6:32.457 B	26.326	39.673	5:26.458	258.8	16:43.574
7	2:19.869	46.961	39.760	53.148	143.0	19:03.443
8	1:46.778	22.703	35.529	48.546	277.1	20:50.221
9	1:45.721	22.223	35.115	48.383	277.8	22:35.942
10	1:45.439	22.181	34.822	48.436	278.5	24:21.381
11	1:45.814	22.163	35.162	48.489	278.5	26:07.195
12	2:08.383	31.078	44.520	52.785	206.3	28:15.578
13	1:45.573	22.114	34.825	48.634	277.1	30:01.151

181 Erich PRINOTH — ITA
Ineco - MP Racing — 488 Challenge

Lap	Time	Sector 1	Sector 2	Sector 3	T. Spd	Elapsed
1	3:00.585	1:13.622	49.593	57.370	91.9	3:00.585
2	1:48.016	22.674	36.070	49.272	274.9	4:48.601
3	1:52.089	23.680	36.356	52.053	280.0	6:40.690
4	1:50.958	25.650	36.063	49.245	214.7	8:31.648
5	8:45.589 B	22.190	35.950	7:47.449	280.7	17:17.237
6	2:25.683	48.423	44.732	52.528	138.5	19:42.920
7	1:56.204	27.344	39.475	49.385	188.7	21:39.124
8	1:47.146	22.032	34.772	50.342	276.3	23:26.270
9	1:57.697	26.936	41.886	48.875	280.0	25:23.967
10	1:46.863	22.299	35.675	48.889	277.1	27:10.830
11	1:45.504	21.819	35.319	48.366	279.3	28:56.334
12	1:47.677	22.419	36.012	49.246	278.5	30:44.011

183 Manuela GOSTNER — ITA
Ineco - MP Racing — 488 Challenge

Lap	Time	Sector 1	Sector 2	Sector 3	T. Spd	Elapsed
1	3:23.178	1:12.410	56.372	1:14.396	112.5	3:23.178
2	2:00.002	26.507	41.213	52.282	228.1	5:23.180
3	1:47.721	22.602	35.681	49.438	273.5	7:10.901
4	1:46.593	22.457	35.247	48.889	274.2	8:57.494
5	1:46.192	22.487	35.394	48.311	277.1	10:43.686
6	6:43.619 B	26.133	47.602	5:29.884	246.1	17:27.305
7	2:38.199	51.112	44.708	1:02.379	97.9	20:05.504
8	1:45.908	22.283	35.496	48.129	274.2	21:51.412
9	1:45.399	21.982	34.916	48.501	276.3	23:36.811
10	1:44.779	21.923	34.836	48.020	275.6	25:21.590
11	1:52.594	22.342	38.869	51.383	276.3	27:14.184
12	1:45.289	22.021	34.759	48.509	277.8	28:59.473

198 Eric CHEUNG — CAN
Formula Racing — 488 Challenge

Lap	Time	Sector 1	Sector 2	Sector 3	T. Spd	Elapsed
1	2:25.610	41.463	45.669	58.478	138.9	2:25.610
2	2:04.124	27.302	42.073	54.749	218.7	4:29.734
3	1:53.445	23.693	38.504	51.248	267.3	6:23.179
4	2:07.304	26.463	41.470	59.371	243.3	8:30.483
5	1:48.815	22.753	36.174	49.888	272.1	10:19.298
6	1:48.225	22.914	35.511	49.800	271.4	12:07.523
7	1:47.552	22.730	35.337	49.485	272.1	13:55.075
8	5:45.056 B	22.775	36.334	4:45.947	272.1	19:40.131
9	2:19.611	45.558	42.190	51.863	137.3	21:59.742
10	1:48.214	22.839	35.953	49.422	269.3	23:47.956
11	1:45.569	22.367	34.889	48.313	272.1	25:33.525
12	1:49.730	22.160	34.906	52.664	273.5	27:23.255
13	1:46.046	22.432	34.990	48.624	269.3	29:09.301

199 Ingvar MATTSSON — SWE
Scuderia Autoropa — 488 Challenge

Lap	Time	Sector 1	Sector 2	Sector 3	T. Spd	Elapsed
1	2:19.925	35.468	47.106	57.351	147.2	2:19.925
2	1:51.164	23.688	36.844	50.632	267.9	4:11.089
3	1:52.839	22.932	36.184	53.723	270.0	6:03.928
4	1:48.825	23.043	35.924	49.858	272.8	7:52.753
5	1:48.953	22.588	36.137	50.228	271.4	9:41.706
6	4:24.805 B	23.771	36.922	3:24.112	231.6	14:06.511
7	2:13.215	42.423	39.121	51.671	157.5	16:19.726
8	1:47.263	22.743	35.579	48.941	264.6	18:06.989
9	1:47.283	22.290	35.433	49.560	272.1	19:54.272
10	1:47.689	22.942	35.263	49.484	273.5	21:41.961
11	1:53.410	22.803	35.515	55.092	275.6	23:35.371
12	1:54.062	28.297	36.061	49.704	182.8	25:29.433
13	1:48.976	22.362	36.707	49.907	272.8	27:18.409
14	1:46.866	22.529	35.081	49.256	274.9	29:05.275